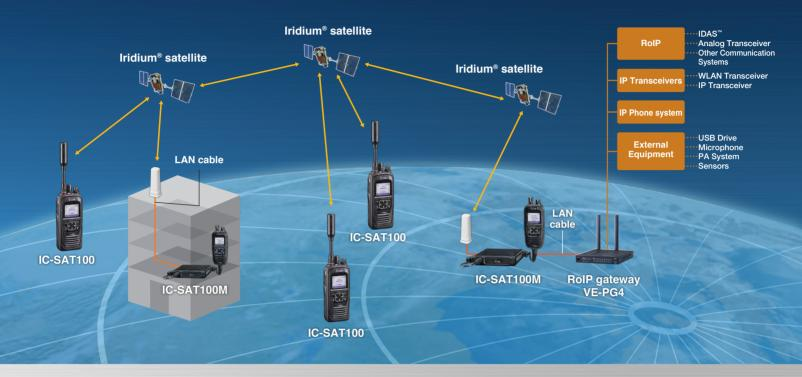


SATELLITE PTT Radios



What is SATELLITE PTT?

The Icom IC-SAT100/M are the dedicated satellite push-to-talk (PTT) radios, and are the only PTT radios offering real-time communications at the push of a button between a group of individuals, each of whom can be anywhere on the planet*1. The IC-SAT100/M use the Iridium® satellite communication network, which covers the entire globe, including both poles.




Main Features

One-to-Many Communication



IC-SAT100/M users can immediately start talking to all the radios in the same talkgroup, with just a push of the transmit (PTT) button.

Real-Time Communication



Using 66 Low Earth Orbit (LEO) Iridium® satellites, the IC-SAT100/M provides low-latency communication, and broader, more reliable network coverage, compared to Geosynchronous Equatorial Orbit (GEO) satellites.

Total Global Coverage, Including the Poles



The Iridium® satellite network covers the entire globe, including both poles, and can provide global communications anywhere on the planet*1.

Interoperability with Conventional Radios



With a VE-PG4 RoIP gateway, the IC-SAT100/M can interconnect with an IP phone, WLAN, LTE, IDAS digital*2, analog transceivers and other communication systems.

^{*1} Subscription contracts are required for using the IC-SAT100/M. Depending on the country or region, carrying and/or use of the IC-SAT100/M may be prohibited.

^{*2} Type-D multi-site trunking and conventional systems.

Compact Handheld Satellite PTT Radio

SATELLITE PTT

IC-SAT100

- IP67 waterproofing and dust-tight protection
 1500 mW of powerful audio
- 14.5 hours* of long lasting battery life Emergency key on the top panel
- Short Data Message
 Voice Recording function
- Built-in Bluetooth® capability
 AES 256-bit encryption for security

And More

- Multiple language display (English, Chinese, French, Japanese, and Spanish)
- Integrated GPS receiver shows a received signal position information on the display
- · SMA type antenna connector for an external antenna
- AquaQuake[™] function clears any water ingress that may penetrate the speaker grill of the unit
- USB charging
- Tested to the MIL-STD-810 environmental tests
- * TX : RX : standby = 5 : 5 : 90.

Supplied Accessories

• BP-300 Li-ion battery pack • BC-241 desktop charger • BC-242 AC adapter • FA-S102U antenna • MBB-5 belt clip

Optional Accessories (for the IC-SAT100)

Docking Station for In-Vehicle Use



DOCKING STATION

BC-247

Charger cradle for in-vehicle and in-building use. 12/24 V battery compatible.

ONE-TOUCH ANTENNA CONNECTOR

FA-S103U

Easily replace the antenna tip to an external antenna. (SMA to BNC)

EXTERNAL ANTENNA

AH-40

Magnet mount antenna with 1.5 m, 4.9 ft coaxial cable. SPEAKER-MICROPHONE

HM-222H

Use the HM-222H (or an external headset) to transmit, while the radio is attached to the BC-247.

Active Antenna for In-Building Use

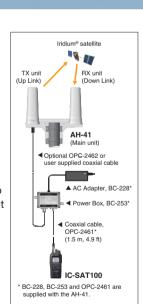


EXTERNAL ANTENNA

AH-41

Maximum 169 m; 554.5 ft* coaxial cable for installing in a clear location to obtain a line-of-sight path to the satellite.

* Use optional OPC-2462 (59 m; 193.5 ft) or user supplied coaxial cable (Max. 169 m; 554.5 ft) to meet Iridium® performance requirements, and comply with FCC regulations.



COM



VS-3
Bluetooth® headset



MULTI-CHARGER
BC-214N*
Charges up to six batteries (w

Charges up to six batteries (with/with-out transceivers) at the same time.

(BC-157S. AC adapter supplied.)

5 m. 16.4 ft



COAXIAL CABLE
OPC-2422
Coaxial cable (5D-Hi

Coaxial cable (5D-HFA) for the AH-40. 5 m, 16.4 ft



EXTERNAL ANTENNA AH-38

Pole mount passive antenna. OPC-2113 coaxial cable separately required.



COAXIAL CABLE
OPC-2113

Coaxial cable (5D-HFA) for the AH-38.



COAXIAL CABLE OPC-2462

Coaxial cable (5D-HFA) for the AH-41.



For more information

* The AD-140 charger adapters are supplied with the BC-214N, depending on the charger version.

In-Building and In-Vehicle Use

SATELLITE PTT

IC-SAT100M







- Install the antenna unit (with RF unit) to the rooftop, and use the radio from a vehicle, indoors, or even from the basement
- Easy wiring works between the antenna unit (with RF unit) and main unit using a LAN cable (Cat 5e)*1
- Compatible with both 13.2 and 26.4 V DC vehicle power source
- Antenna unit with RF unit: IP67, Main unit: IP54, Microphone: IP55
- 1500 mW powerful audio output

And More

- · Voice Recording function · Built-in Bluetooth® capability
- Multiple language display (English, Chinese, French, Japanese, and Spanish)
- · Integrated GPS receiver shows received signal position
- Short Data Message AES 256-bit encryption for security
- Tested to the MIL-STD-810 environmental tests
- *1 User supplied LAN cable is required to replace the supplied 20m LAN cable.

Package includes:

- · Main unit · Antenna unit with RF unit · Multi-functional speaker-microphone
- OPC-2435 DC power cable OPC-2102 LAN cable (20 m, 65.6 ft)
- · Mobile bracket for the main unit · Antenna angle and mounting kits

IC-SAT100/M Short Data Message Applications for iOS™/Android™ devices





SHORT DATA MESSAGE APPLICATION

RS-SAT100

This application lets a user send and receive a short data message from a phone through the satellite. Use Bluetooth® connection between the radio and Android™/iOS™ device.

Features

- · Easy texting similar to a chat or SNS application using a large display and keyboard on the iOS™/Android™ device
- Download free on App Store or Google Play™

Optional Accessories (for the IC-SAT100M)



EXTERNAL SPEAKER **SP-30**



EXTERNAL SPEAKERS SP-35 / SP-35L

SP-35: 2 m, 6.5 ft cable SP-35L: 6 m, 19.6 ft cable



HEADSET VS-3

Bluetooth® headset



AC ADAPTER **BC-157S**

12 V/7.5 A output for use with the main unit.



ANTENNA AH-40

Magnet mount antenna 1.5 m. 4.9 ft coaxial cable for in-vehicle use.




OPC-2429

Extension cable for use with supplied speakermicrophone 2 m, 6.5 ft



OPC-2422

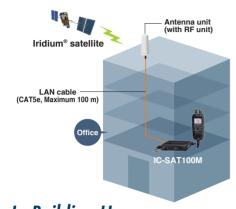
Extension cable between the AH-40 and the radio. 5 m. 16.4 ft







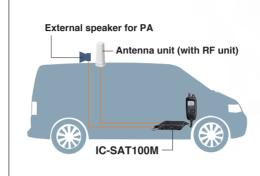
I IC-SAT100M Installation Example



In-Building Use

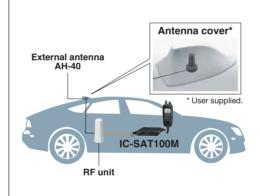
You can flexibly install the radio and the antenna (with RF unit) with only a LAN cable (Maximum 100 m, 328 ft). Using PoE (Power over Ethernet) capability, the main unit supplies power to the antenna unit through the LAN cable. Connect your PoE injector or switch to extend the distance between the main unit and the antenna unit. (802.11at compatible)

* User supplied LAN cable is required to replace the supplied 20 m LAN cable.



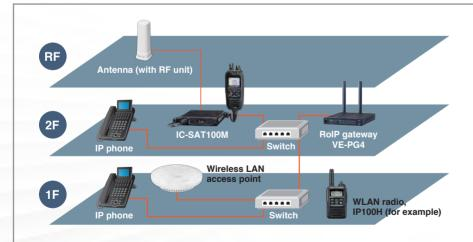
Mobile Use

By attaching the antenna on the roof, you can use the radio in a vehicle. The IC-SAT100M has Bluetooth® capability, and allows hands-free operation, while driving. External speaker connection and ignition sensing are possible.



Low Visibility Installation for Mobile Use

The optional AH-40 antenna provides flexible antenna installation. You can replace the supplied IC-SAT100M with the AH-40, and mount it on the roof instead of the RF unit. When you use a third-party antenna cover, you can cover the AH-40 making it look more discreet.



Advanced System Example with VE-PG4

The VE-PG4 is a versatile RoIP (Radio over IP network) gateway unit, which seamlessly interconnects satellite PTT radios, LMR radios, LTE radios, WLAN radios, IP phone systems, and external devices. In addition to the IP Network (LAN/WAN), the built-in LTE module* provides virtually nationwide communication coverage.

* Service availability depends on the country. Network coverage provided by a custom SIM card.



SATELLITE PTT Radios

		IC-SAT100	IC-SAT100M	
Frequency range		1616 MHz to 1626.5 MHz	1616 MHz to 1626.5 MHz	
Dimensions (W × H × D, projections not included)			Antenna unit with RF unit: 76.8 × 200 × 76.8 mm, 3 × 7.9 × 3 in	
		57.8 × 135 × 32.8 mm, 2.3 × 5.3 × 1.3 in	Main unit: 125 × 29 × 156.5 mm, 4.9 ×1.1 × 6.2 in	
			Microphone: 59.5 × 134.6 × 30.1 mm, 2.3 × 5.3 × 1.2 in	
Weight (approximate)		260 c. 10.7 oz. (with BD 200 and antonna)	Antenna unit with RF unit: 500 g, 1.1 lb	
		360 g, 12.7 oz (with BP-300 and antenna)	Main unit with microphone: 1.2 kg, 2.6 lb	
Operational temperature range		-30°C to +60°C, −22 °F to 140 °F	−30°C to +60°C, −22 °F to 140 °F	
Audio output power	Internal speaker	1500 mW typical (at 5% distortion into an 8 Ω load)	1500 mW typical (at 5% distortion into an 8 Ω load)	
	External speaker	1000 mW typical (at 5% distortion into an 8 Ω load)	4 W typical (at 5% distortion into a 4 Ω load)	
Battery life (approximate)		14.5 hours (TX : RX : standby = 5 : 5 : 90)	-	
Power supply voltage		7.5 V DC (with BP-300)	13.2 V / 26.4 V DC (10.5-32 V DC)	
IP rating		IP67	IP67 (antenna unit with RF unit), IP55 (mic), IP54 (main unit)	
Talkgroup		15 groups (maximum)	15 groups (maximum)	
Antenna connector		SMA	SMA (for external antenna)	
Power over Ethernet (PoE) Capability		-	IEEE802.3at compatible Powered Device: Max 25 W, Power Source Equipment: Max 30 W	

Types of External Antennas for IC-SAT100 and Usage Guidelines

By replacing the IC-SAT100 antenna with an external antenna. satellite communication is possible even from a vehicle or building. Select the most suitable antenna according to the installation location and application.

- %1 OPC-2422 coaxial cable (5 m, 16.4 ft) is required for more than 1.5 m. 4.9 ft extension
- *2 OPC-2113 coaxial cable (10 m, 32.8 ft) is required for AH-38 installation.
- 3 Optional OPC-2462 or user supplied coaxial cable is separately required. Cable loss requirement is 12.5 - 13.0 dB loss at 1621 MHz.
- ¾4 The distance from the main unit to the antenna is a rough guideline. The height of the building is an estimate assuming that the height of one floor is 3.5 m, 11.5 ft







For 7 to 50 Story Buildings*3*4

Q&A

What about communication fees?

Communication fees are typically charged at a flat rate through a monthly plan, and there are no additional call charges.* Communication fees differ, depending on the coverage area and the number of the IC-SAT100/M.

* Depending on the country or area, a flat charge plan may not apply, or the service may not be available.

Coverage Area

Size	Small	Medium	Large	Extra Large	Jumbo
Coverage area		300,000 km², 115,830 mi² (radius 309 km, 192 mi)	750,000 km², 289,577 mi² (radius 480 km, 298 mi)	1,500,000 km², 579,153 mi² (radius 691 km, 429 mi)	2,250,000 km², 868,729 mi² (radius 846 km, 526 mi)

What is a "Talkgroup"?

Using SATELLITE PTT, you can communicate with other IC-SAT100/M radios assigned to the same Talkgroup. The coverage area of the Talkgroup is selectable from five sizes (see the table above).

Can I use the IC-SAT100 in any location?



The IC-SAT100 can be used in open spaces, like the rooftop of a building. Receiving and transmitting may fail, depending on the satellite position or any obstacles between the radio and satellites. Your body can also be an obstacle. Hook the radio upright on your shoulder rather than on your waist.



*Ask your dealer for service plan details.

All stated features, appearances, screen shots and specifications may be subject to change without notice.

Icom, Icom Inc. and the Icom Iogo are registered trademarks of Icom Incorporated (Japan) in Japan, the United States, the United Kingdom, Germany, France, Spain, Russia, Australia, New Zealand and/or other countries. Iridium, and the Iridium connected logo are trademarks and registered trademarks of Iridium Satellite LLC. The Bluetooth® word mark and logos are registered trademarks owned by Bluetooth SIG, Inc. and any use of such marks by Icom Inc. is under license. IDAS and AQUAQUAKE are trademarks of Icom Incorporated. All other products or brands are registered trademarks or trademarks of their respective holders.

Icom Inc.

1-1-32, Kamiminami, Hirano-Ku, Osaka 547-0003, Japan Phone: +81 (06) 6793 5302 Fax: +81 (06) 6793 0013

www.icomjapan.com

Count on us!

Icom America Inc. www.icomamerica.com

Icom Canada www.icomcanada.com

Icom Brazil

E-mail: sales@icombrazil.com

Icom (Europe) GmbH www.icomeurope.com

Icom Spain S.L. www.icomspain.com

Icom (UK) Ltd. www.icomuk.co.uk

Icom France sas www.icom-france.com

Icom (Australia) Pty. Ltd. www.icom.net.au

Icom Asia Co., Ltd. www.icomasia.com

Shanghai Icom Ltd. www.biicom.com

Your local distributor/dealer: